

Creating value using "Risk Management"



Richard Cornielje - KYOS cornielje@kyos.com

What have we seen thusfar....

Clingendael (Marcel): Geopolitics & markets

BAVARIA (Han): Combine gut feeling with analysis & experience

• TATA (Jaap) : Procurement + Sales ... Underlying Exposure

KPMG (Frans) : Hedging....Y/N

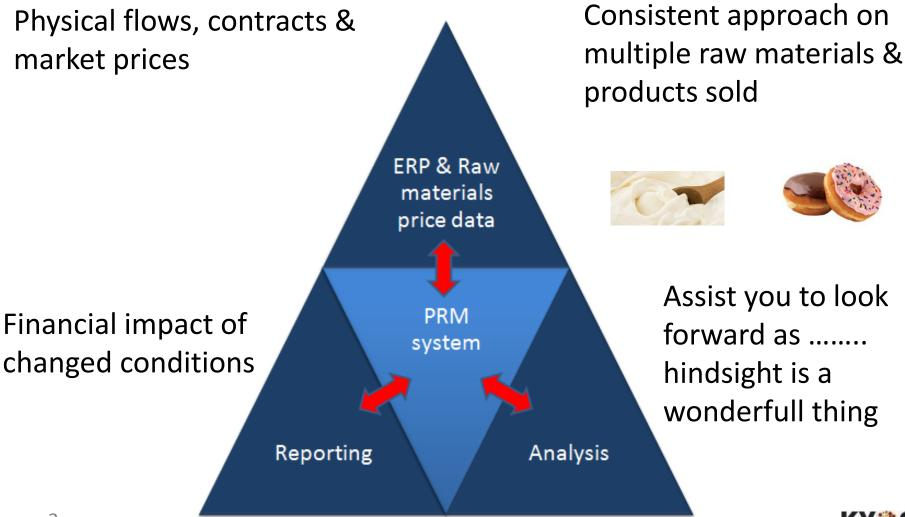


RABO (Arjan) : How to hedge





Where does KYOS adds value to the chain?





Portfolio & Risk Management in practice

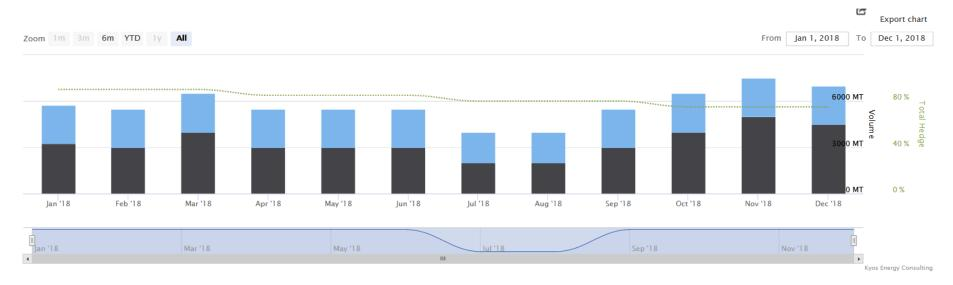
- stay in "full" control



Manage budgets - consumption/production



- Forecasted consumption per Plant
- Hedging strategy per Commodity



		Jan 2018	Feb 2018	Mar 2018	Apr 2018	May 2018	Jun 2018	Jul 2018	Aug 2018	Sep 2018	Oct 2018	Nov 2018	Dec 2018
Plant Location K / BU 3	Expected [MT]	2 500	2 500	2 500	2 500	2 500	2 500	2 000	2 000	2 500	2 500	2 500	2 500
	Hedge [%]	90.00	90.00	90.00	85.00	85.00	85.00	80.00	80.00	80.00	75.00	75.00	75.00
Plant Location F / BU 1	Expected [MT]	3 250	3 000	4 000	3 000	3 000	3 000	2 000	2 000	3 000	4 000	5 000	4 500
	Hedge [%]	90.00	90.00	90.00	85.00	85.00	85.00	80.00	80.00	80.00	75.00	75.00	75.00
TOTAL	Expected [MT]	5 750	5 500	6 500	5 500	5 500	5 500	4 000	4 000	5 500	6 500	7 500	7 000
	Hedge [%]	90.00	90.00	90.00	85.00	85.00	85.00	80.00	80.00	80.00	75.00	75.00	75.00



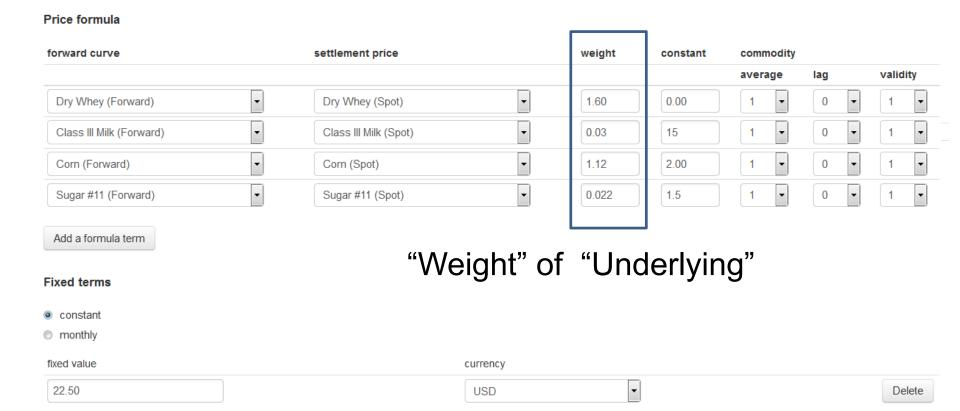
Store contracts - buy & sell - physical/financial

Date \$	Legal entity \$	Counterparty \$	Period \$	Commodity	B/S	Volume 4	FX \$	Туре
2017-01-03	Butter Cookies	RABOBANK	Mar'18 - Mar'18	Sugar (11)	sell	-17636976 Lbs	USD cent	fin swap
2017-04-03	Dredging	Total	Jul'18 - Dec'20	Gasoil 0.1 percent CIF MED	buy	53850 MT	USD	phys indexed
2017-03-29	Waste Nederland B.V.	Steam consumer	Jan'18 - Dec'18	Steam Formula NL	sell	-73000 MT	EUR	phys fixed
2016-12-14	Butter Cookies	Sugar supplier I	Jan'18 - May'18	Sugar	buy	30000 MT	USD	phys indexed
2017-02-01	Tyre Europe	Chemical Company	Jan'18 - Dec'18	TRS20 (USDcnt_KG)	buy	10200000 Kg	USD cent	phys indexed
2017-03-13	Production BV (NL)	Uniper	Jan'17 - Dec'18	Dutch power	buy	87600 MWh	EUR	phys fixed
2017-03-07	Chemical (NL)	Supplier I	Jan'17 - Dec'17	Naphtha - CIF NWE	buy	48000 MT	USD	phys indexed
2017-02-17	Tyre Europe	Rod Wire Supplier	Feb'17 - Aug'17	Wire rod	buy	24500 MT	USD	phys indexed
2017-02-08	Glass Company (DE)	European Brewery	Jan'17 - Dec'17	Bottle Amber 300gr	sell	-21600 MT	EUR	phys indexed
2016-05-03	Brewery Holland	Ball Packaging	Jan'17 - Dec'17	Can 33cl	buy	500000 Pcs (1,000*)	EUR	phys indexed

- Partially priced fully priced
- Multiple indexes

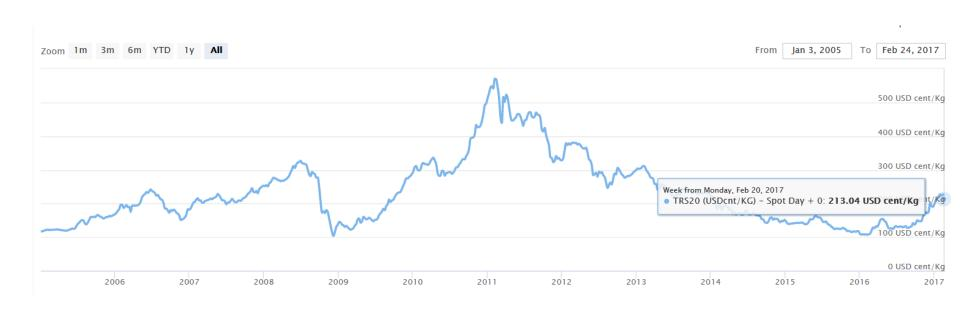


Store all market price components





Automated analytics on all raw materials



TSR Rubber \$cnt/kg	PRICE	Volati	lity
Max (10 years)	575,00	Max	167,86%
Min (10 years)	102,00	Min	7,05%
AVG	231,83	AVG	28,76%
Current \$cnt/KG	208,40	Current (35,84%

TSR Rubber EURcnt/kg	PRICE	Volat	ility
Max (10 years)	427,83	Max	167,12%
Min (10 years)	76,46	Min	9,95%
AVG	176,51	AVG	26,97%
Current EURcnt/KG	196,44	Current	38,56%

KYOS analytics.....Your advantage



Automated analytics on all raw materials



KYOS analytics.....Your advantage



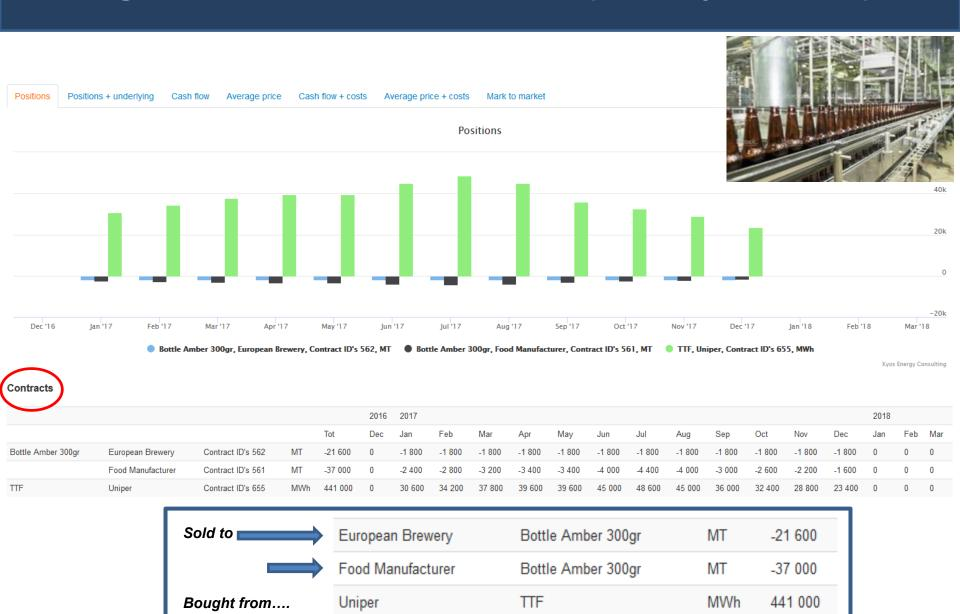
Report: plan – act – SHARE – check

- Daily Monthly
 - Positions, underlying & cashflows
 - Mark-to-market (MtM = contracted prices vs "market")
 - Value-at-Risk (VaR)
- Monthly
 - What-If "stress testing" (also ad hoc)
 - Budget versus actual / forecasts
- Quarterly
 - Cashflow-at-Risk

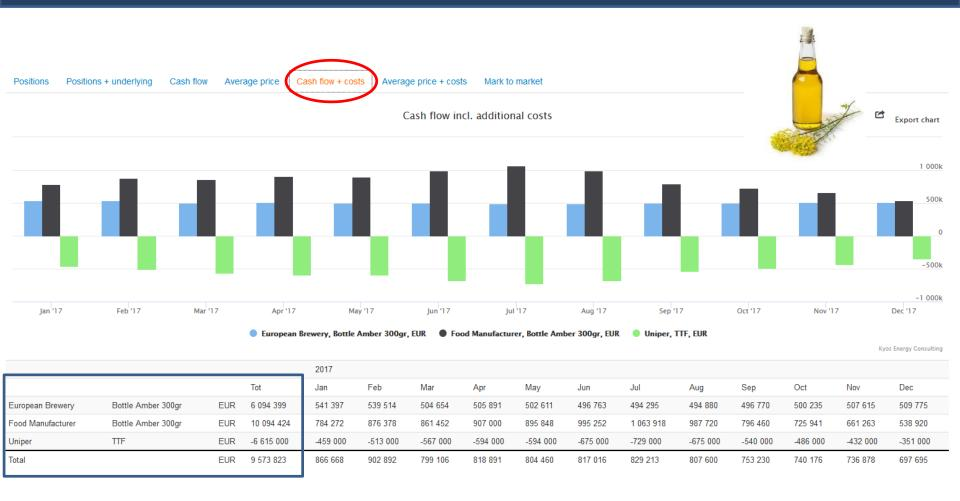




Insight in contracted volumes (Glass producer)



Leading to insight in contracted cash flows





Transparency

Store all market price components

Can contract 33 cl



Multiple cans (15cl, 22cl....)

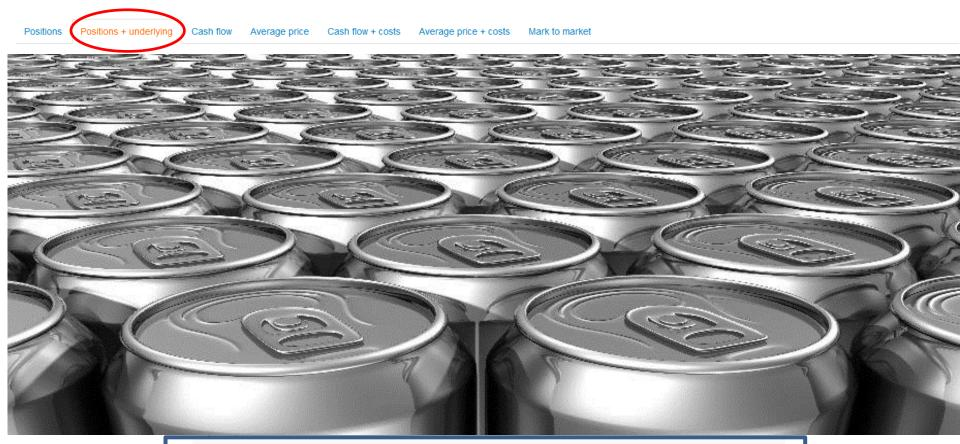
Stoppers

Production choice: Steel or Aluminium

Exposure in 2018: 500 million 33cl cans



Visualize "underlying" of Aluminium cans

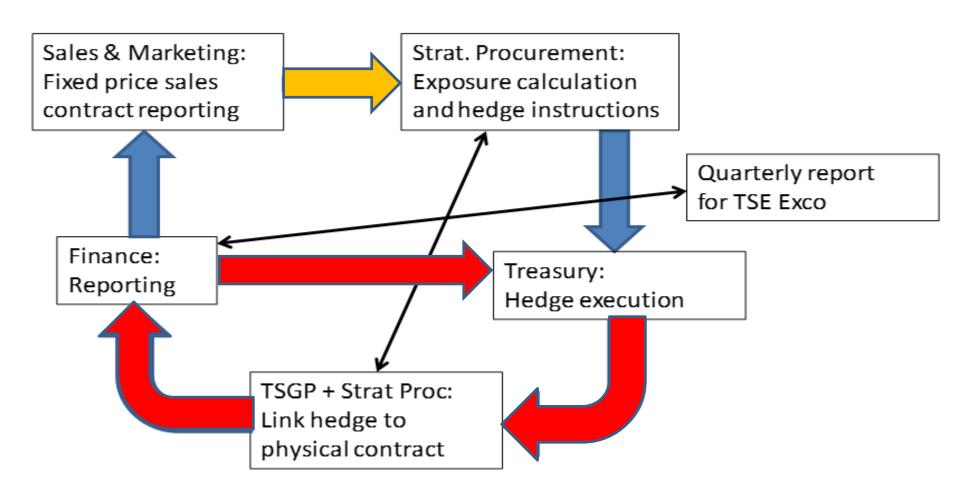


Contract comm		Underlying comm			Tot
Can 33cl Contract		Can 33cl	Ball Packaging	Pcs (1,000*)	500 000
	Underlying	Aluminium	Ball Packaging	MT	-4 950



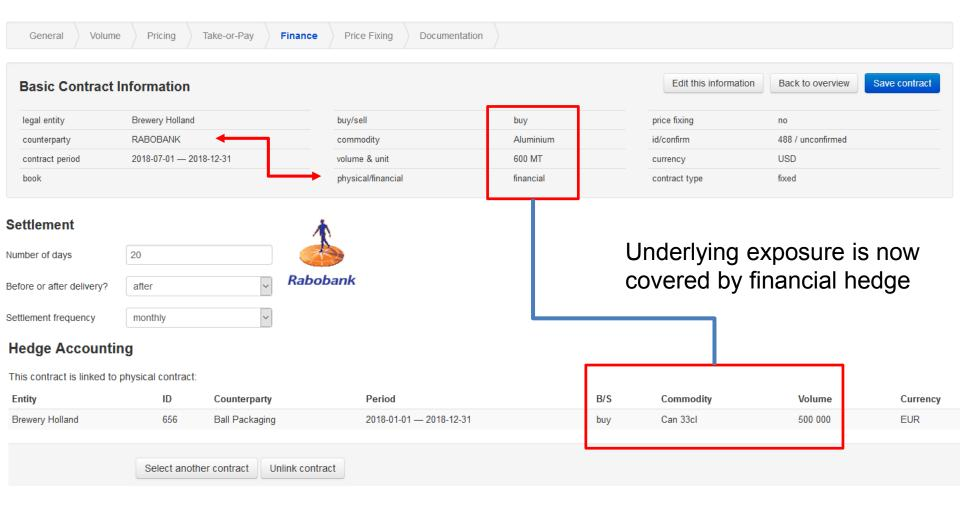
Commodity hedging

Flow chart commodity hedging





Connect hedges to physical contracts





Reporting: Mark-to-market (MtM)

MtM = contracted fixed price vs "current market price"





Reporting a short risk using statistics

VaR: 5,000 MT Aluminium



Annualized Volatility

13%

* Underlying Price

* 1,875 USD/MT

95% certainty

* Confidence-Level

* 1.645

* √ Holding Period

* √ days/220

10 day VaR

USD 425.000



From aluminium to natural gas

VaR: 500,000 MWh Natural Gas



20%

* Underlying Price

* 15 EUR/MWh

95% certainty

* Confidence-Level

* 1.645

* √ Holding Period

* √ days/220

10 day VaR

EUR 525.000



Follow upplan – act – share – CHECK

- Daily Monthly
 - Positions and cashflows
 - Mark-to-market (MtM = contracted prices vs "market")
 - Value-at-Risk (VaR)
- Monthly
 - What-If "stress testing" (also ad hoc)
 - Budget versus actual / forecasts
- Quarterly
 - Cashflow-at-Risk





Regular "stress tests" will help you to....

React adequately and well prepared if ...

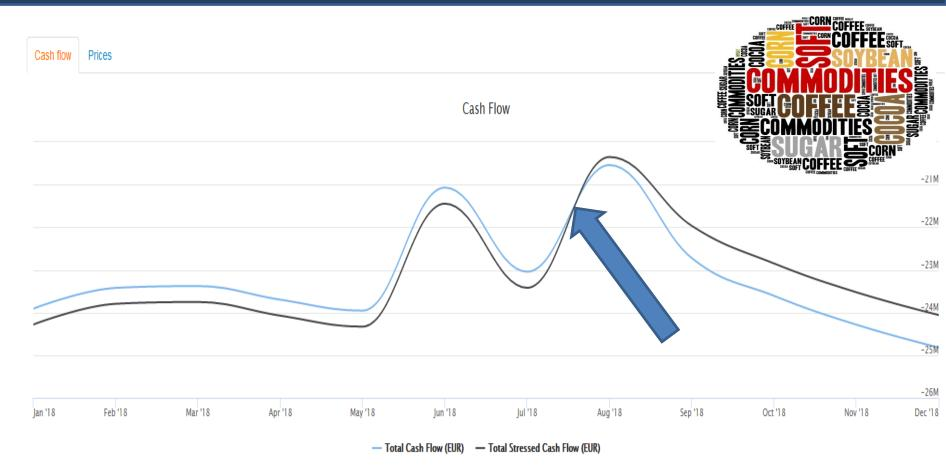


- sales will change ...
- supplier cannot deliver ...
- market prices move a "wrong" direction ...
- you made a mistake (oops)





Commonly used = stress testing






What happens if prices fall or rise

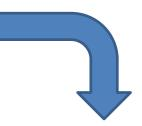


Test your strategy









Financial hedges



Open position:



To be hedged To be sourced

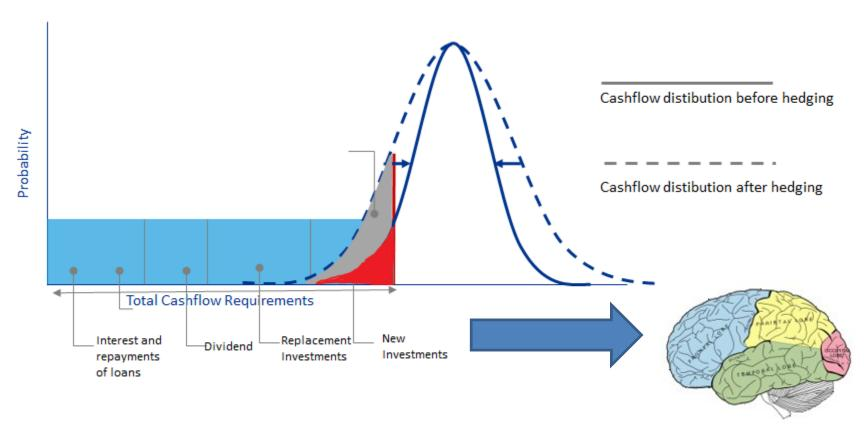


Horizon & tools for risk management

- Daily Monthly
 - Positions, underlying & cashflows
 - Mark-to-market (MtM = contracted prices vs "market")
 - Value-at-Risk (VaR)
- Monthly
 - What-If "stress testing" (also ad hoc)
 - Budget versus actual / forecasts
- Quarterly
 - Cashflow-at-Risk



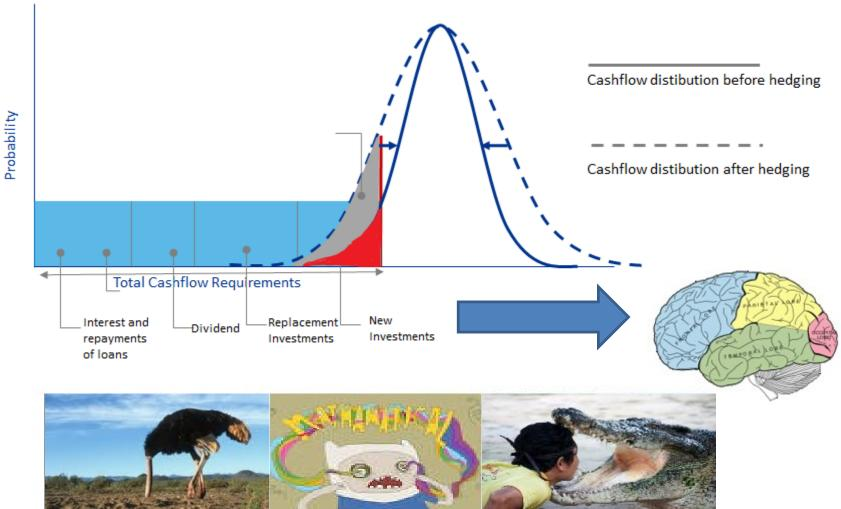
KPMG: Risks before & after hedging



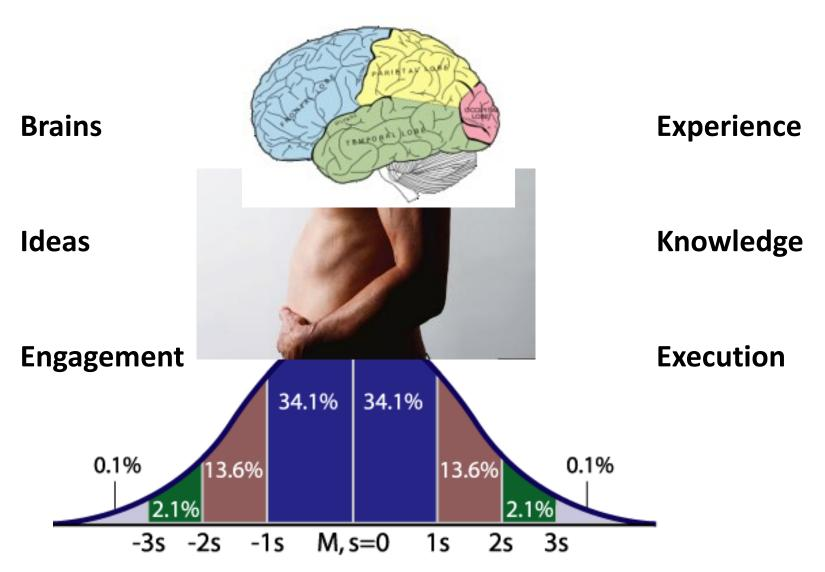
Case: 5,000 MT Aluminium – Delivery during 2018



KPMG: Risks before & after hedging



Translate experience into trusted execution



Translate risks in EUR

Contracts

Underlying comm			Tot
Aluminium	Underlying	MT	-4 950
Can 33cl	Contract	Pcs (1,000*)	500 000

We calculated that a 10 day VaR is approximately USD 425,000

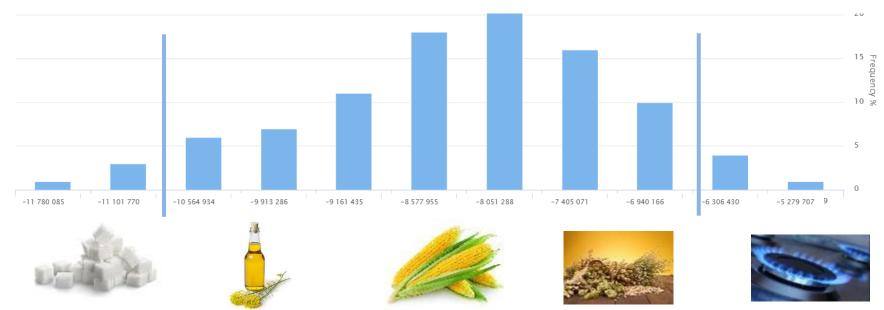
What range can be expected for a longer period such as 2018?



KYOS analytics.....Your advantage



Result: Uncertainty is translated into a bandwith in **EUR** Improved cash flow forecast





Realized business values

- Up-to-date insight in positions, cashflows and risks
- Improved reliability, consistency & transparancy
- Procurement Sales Finance & Treasury
- Uncertainty translated into EUR
- Prepared for the future





Example Companies with KYOS software



































Cyriel de Jong - Hans van Dijken - Richard Cornielje

KYOS
Nieuwe gracht 49
2011 ND Haarlem
www.kyos.com

+31 (0)23 5510221

cornielje@kyos.com

